VERBAND DEUTSCHER PFANDBRIEFBANKEN

Outstanding Pfandbriefe

Public Sector, Mortgage and Ship Pfandbriefe (mln EUR)

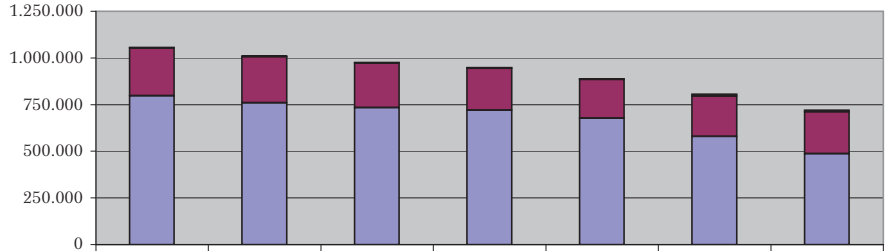

	2003	2004	2005	2006	2007	2008	2009
Ship Pfandbriefe	3.172	3.212	3.670	4.669	4.413	9.282	7.954
Mortgage Pfandbriefe	256.027	246.636	237.547	223.306	206.489	217.367	225.100
Public Sector Pfandbriefe	797.492	760.264	734.713	720.835	677.656	578.974	486.406

Outstanding Pfandbriefe 2003

Public Sector, Mortgage and Ship Pfandbriefe

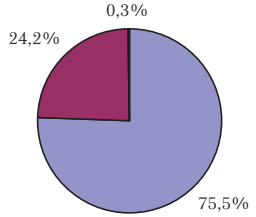

total volume: EUR 1,056,691 mln

Public Sector Pfandbriefe ■ Mortgage Pfandbriefe ■ Ship Pfandbriefe

Outstanding Pfandbriefe 2004

Public Sector, Mortgage and Ship Pfandbriefe

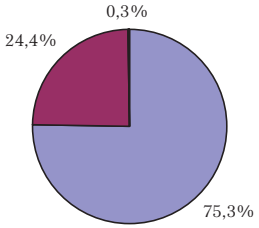

total volume: EUR 1,010,112 mln

Public Sector Pfandbriefe ■ Mortgage Pfandbriefe ■ Ship Pfandbriefe

Outstanding Pfandbriefe 2005

Public Sector, Mortgage and Ship Pfandbriefe

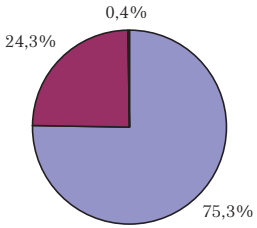

total volume: EUR 975,930 mln

Public Sector Pfandbriefe ■ Mortgage Pfandbriefe ■ Ship Pfandbriefe

Outstanding Pfandbriefe 2006

Public Sector, Mortgage and Ship Pfandbriefe

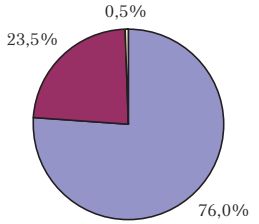

total volume: EUR 948,810 mln

Public Sector Pfandbriefe ■ Mortgage Pfandbriefe ■ Ship Pfandbriefe

Outstanding Pfandbriefe 2007

Public Sector, Mortgage and Ship Pfandbriefe

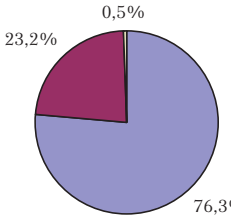

total volume: EUR 888,558 mln

Public Sector Pfandbriefe ■ Mortgage Pfandbriefe ■ Ship Pfandbriefe

Outstanding Pfandbriefe 2008

Public Sector, Mortgage and Ship Pfandbriefe

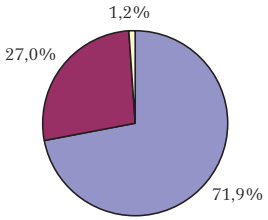

total volume: EUR 805,623 mln

Public Sector Pfandbriefe ■ Mortgage Pfandbriefe ■ Ship Pfandbriefe

Outstanding Pfandbriefe 2009

Public Sector, Mortgage and Ship Pfandbriefe

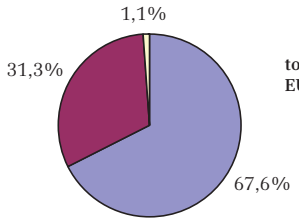

total volume: EUR 719,460 mln

Public Sector Pfandbriefe ■ Mortgage Pfandbriefe ■ Ship Pfandbriefe